Scale-Out Enterprise Storage





Kaminario Scale-Out (Scaled-Right) All Flash Array

- Headquarters in Boston
 - Customers Since 2010
- SPC-1 World Record Breaking Winner 2012
 - Performance 1.2M IOPS
 - Price/Performance \$0.40 per IOPS
 - Sustained Performance 24 hours

- Scale-out Architecture
 - All flash
 - Global distribution of data
 - 35 patents in process
- 3D Consistent Performance
 - Low latency
 - High IOPS
 - High throughput
- Enterprise Class Resilience
 - No single point of failure









Data Center Trends and Infrastructure Needs



Massive Data Growth



- Agility
- Elasticity
- Efficiency
- Performance Consistency
- Management Simplicity
- Data Protection

Consolidation
Virtualization
Modularity
Cloud Computing



Storage needs a grounds-up design!

Data centers today



Have:

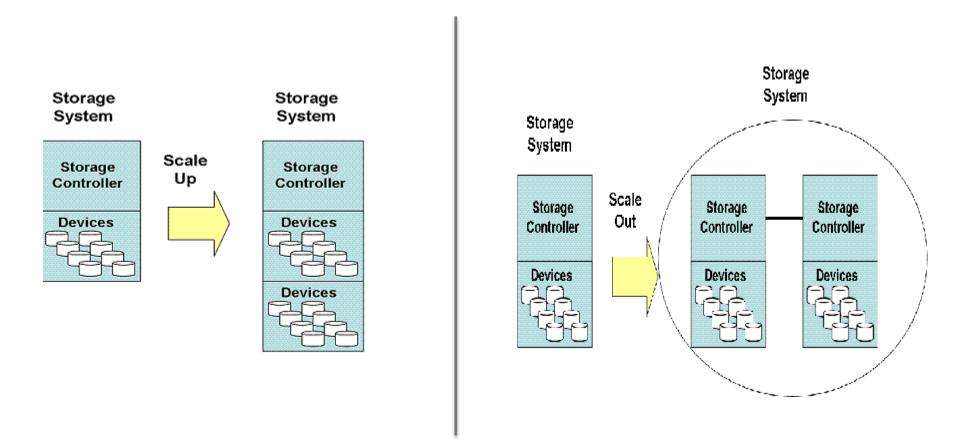
- ✓ Powerful servers
- ✓ Fast networks
- ✓ Efficient hypervisors
- ✓ Efficient databases& applications...

but storage bottleneck..

- 20 year old technology
- Ineffective performance
- Operational complexity
- Growing footprint & power

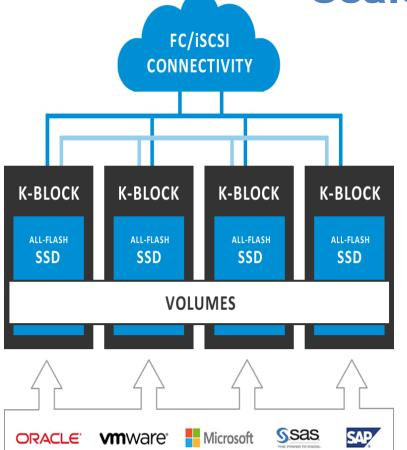
Flash changes the game - but only an enabler!

Scale-up vs. Scale-out basics



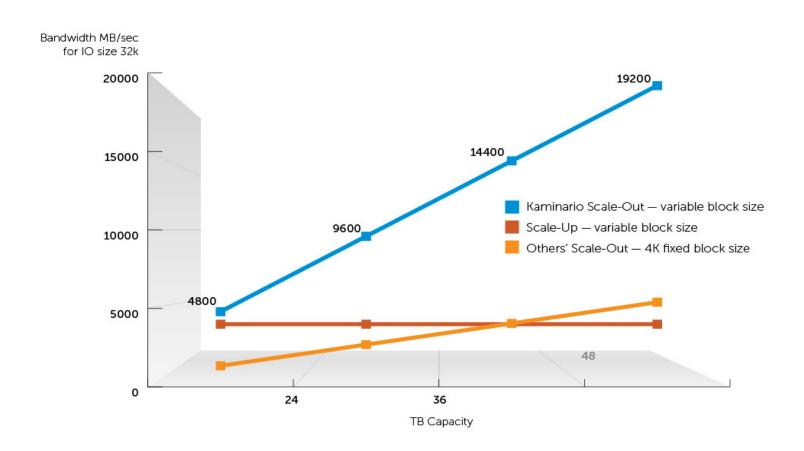
Source: TechTarget

Kaminario Scale-Out(Scaled-Right!) All-Flash Array



- IOPS Advantage
 - Scale-Out
 - Optimized internal network
- Throughput Advantage
 - Scale-out
 - 128 K stripe size Variable block size
- Latency Advantage
 - Early acknowledgement
 - Optimized internal network

MIXED DATABASE WORKLOAD - 32KB IO, 90% READ / 10% WRITE



Enabling Elasticity and Efficiency...

Enabling Greater Business Agility...

Leading to a
More Engaged,
Productive
Workforce

3D Consistent Performance

- Linear from 2 120 TB
- Lowest Latency (280 us)
- 200K- 3M+ IOPS, 3- 56 GB/s)
- Any Mixed Workload
- Performance Guarantee

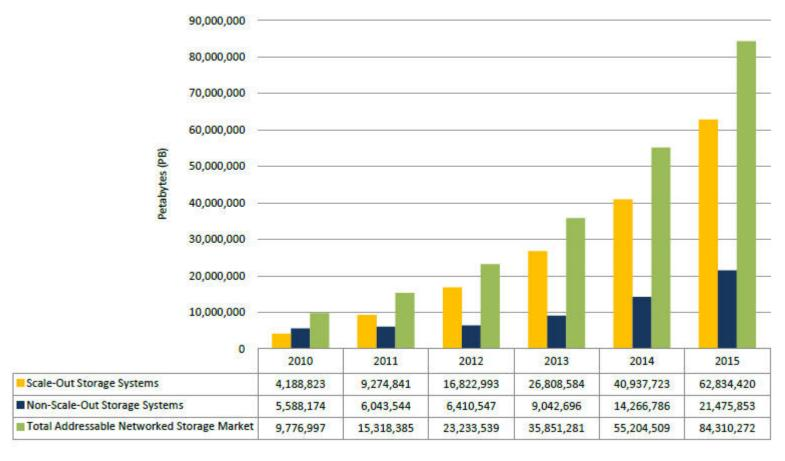
Resilient

- No Single Point of Failure
- Self healing N+1
- Efficient snapshots
- Non disruptive upgrades
- Intuitive Global Management

ESG forecast for Scale-Out Storage

Figure 3. Scale-out Capacity vs. Non-Scale-out and Total Networked Storage Addressable Market





Source: Enterprise Strategy Group, 2011.

100% Customer Satisfaction

















































Thank You.

